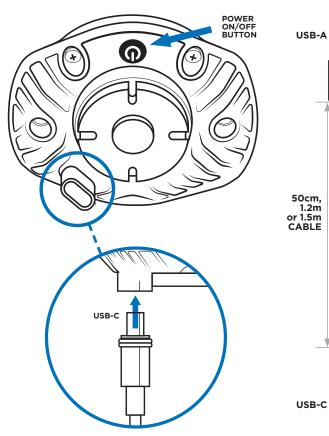


# HEAD WEATHERPROOF WIRELESS CHARGER

# Attach Wireless **Charging Head** Tighten (4Nm)

Wiring Instructions





NOTE. The location of your USB-A port may differ from shown USB-A PORT RECOMMENDED 5V/2A

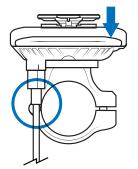
# Cable fitment

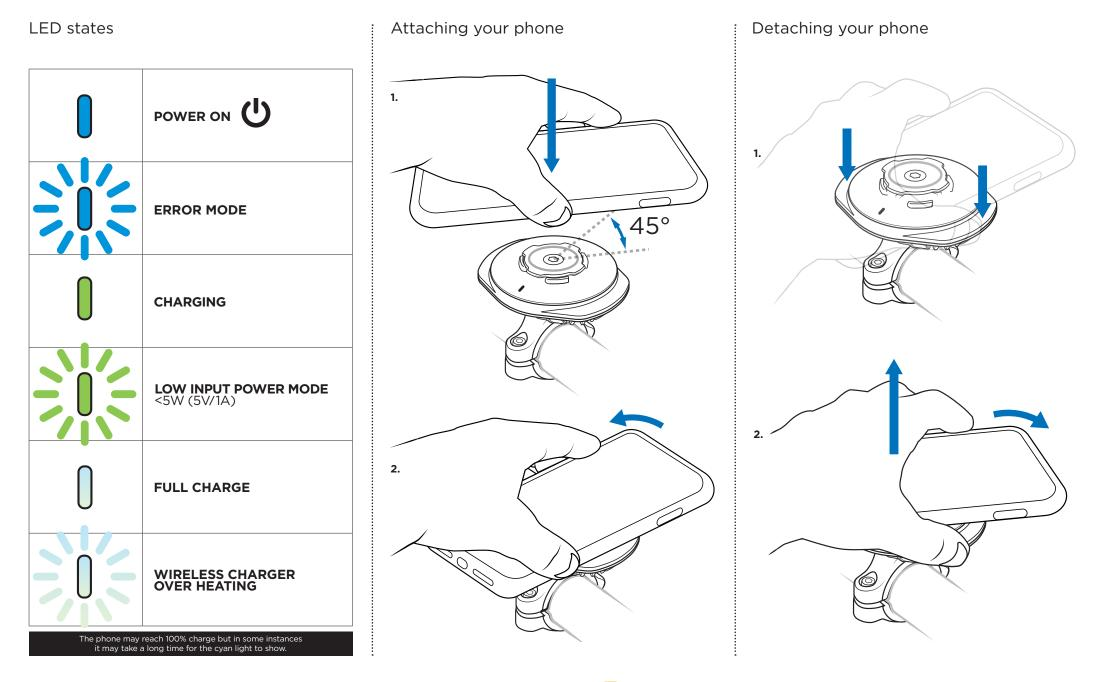
## USING CABLE TIES?

We advise against putting the cables under too much tension. Allow for a little movement, otherwise you may find the cable being pulled or bumped out of the socket whilst your bike is in motion.

### CABLE CLEARANCE

To ensure the power cable doesn't interfere with motorcycle operation (steering, breaking etc.), push the Wireless Charging Head down, then turn the handlebars.







RACCOLTA DIFFERENZIATA. VERIFICA LE DISPOSIZIONI DEL TUO COMUNE. SVUOTARE L'IMBALLAGGIO.